IATF 16949:2016

Quality Management Systems Documentation

Quality Manual / Documented Information

Document No. QM-016

Street Address

City, State, Zip

Tel,

Cell Phone:

Email:

Web Site:

Quality Manual QM-016

Instructions:

This manual is used as a template in developing your IATF 16949:2016 Automotive Quality Management System.

- Methods and systems used in the development and operation of the QMS vary widely from company to company.
- The blue text and suggestions displayed in the manual are intended to offer some options and to highlight the areas that need attention / update / replacement.
- Review the text and suggestions and at a minimum replace or update them to reflect the unique / customized information of your quality system requirements.
- Delete the blue text after each task is completed.
- Use replace function enter "Your Company" in find space, enter your company name in replace space – system should make changes throughout the entire document.
- Additional details and instructions in the use of the QM-016 manual template are included in a separate file "QMS-Template-Instructions".

Additional documentation review.

 Similarly, the blue text and suggestions displayed in the QMS documentation (that will follow) for the procedures, instructions, attachments, forms, and flow diagrams are intended to offer some options and to highlight the areas that require update or replacement.

Quality Manual			
QM-016	Approved by:	Date:	2

Quality Manual QM-016

Table of Contents – (this page)

Introduction

Section A Scope of the Quality Management System

Section B References

- a. Normative Reference
- b. Terms and Definitions

Quality Management System Requirements

- Section C Document Information
 - a. Distribution Control List
 - b. Revision Status
 - c. Quality Policy, Quality Objective, Strategic Direction, Corporate Policies
 - d. Organization Chart
 - e. Company Background Products and Services
 - f. Process Flow Diagram
- Section D List of Documented Information for the IATF standard clauses 4 through 10

Clause 4 Context of the Organization

Clause 5 Leadership

Clause 6 Planning

Clause 7 Support

Clause 8 Operation

Clause 9 Performance Evaluation

Clause 10 Improvement

Sections E, F, G, etc. Spares

Section R Records Documentation Matrix

P-750-A

Control of Documented Information

1.0 Purpose/Scope

- 1.1 This procedure describes the quality management system (QMS) processes for ensuring control of the initial release and changes to the documented information essential for the production or services provided by Your Company.
- 1.2 The procedure applies to all documented information essential to the product or service and to the procedures defined as essential to the operation of the QMS.

2.0 Responsibilities and Authorities

- 2.1 The Quality manager / Quality team leader / Management representative has the prime responsibility and approval authority for this procedure.
- 2.2 In support of the Quality manager, the Quality team / ISO steering committee is responsible to ensure that personnel have access to and are aware of relevant QMS documentation and changes.
- 2.3 Additional responsibilities for the document owner, the document control coordinator, department managers, engineers, employees, and the Management rep are detailed in relevant paragraphs of section 5.0 below.

3.0 References and Definitions

- 3.1 References.
 - 3.1.1 This document addresses clause 7.5 of the IATF 16949:2016 standard covering, Documented information.
 - 3.1.2 QM-016 Quality Manual.
- 3.2 The documented information collectively describes the QMS where a typical pyramid-shape documentation structure provides for:
 - Tier I Manual
 - Tier II Procedures (P-xxx)
 - Tier III Work Instructions (WI)
 - Tier IV Quality Records
- 3.3 Definitions: Definitions related to this procedure are provided in the document numbering instruction WI-750-001.

4.0 Resources

4.1 None, (unless an electronic document control system is used).

5.0 Instructions

5.1 The QMS includes the documented information required by the IATF 16949:2016 international standard and the documented information determined to be necessary for an effective QMS.

Control of documented information

P-860-A

Release of Products and Services

1.0 Purpose/Scope

- 1.1 The purpose of this procedure is to describe the system that provides controlled conditions under which the production processes are performed at Your Company.
- 1.2 The procedure applies to the release of products and services.

2.0 Responsibilities and Authorities

- 2.1 The Quality manager has the prime responsibility and approval authority for this procedure.
- 2.2 In support of the Quality manager, the Quality team / ISO steering committee is responsible to ensure that processes are performed under controlled conditions.
- 2.3 Additional responsibilities for the Quality manager / quality team are detailed in relevant paragraphs of section 5.0 below.

3.0 References and Definitions

- 3.1 References: This document relates to clause 8.6 of the IATF 16949:2016 standard, covering release of products and services.
- 3.2 Definition: Production processes: Processes that contribute or result in the product or service being produced or the product or service being provided.

4.0 Resources

4.1 As listed in the applicable production documentation.

5.0 Instructions

- 5.1 In support of the procedure P-851 for control of production and service provision, this procedure addresses the control of changes and the post-delivery activities.
 - 5.1.1 The Quality team / ISO steering committee ensures that systems are implemented under controlled conditions.
 - The documented information for production and service provision are included in the QMS-Process identification worksheet, F-440-001.
- 5.2 A suitable infrastructure and process environment include manufacturing equipment where production processes are controlled and managed to achieve product conformance and continual improvement.
- 5.3 Release of products and services is performed after the verification activities at the appropriate stages ensure that product and service requirements are met. An example of a typical inspection report, form F-910-004 can document results.
 - 5.3.1 Product release criteria and product release authority are documented on

- 5.1.3 Executive Management may require that the performance of certain processes be monitored using statistical techniques to ensure the required level of performance.
- 5.1.4 Statistical Techniques may be applied, as necessary, to the following:
 - Control of process performance.
 - Corrective and preventive action analysis and effectiveness.
 - Customer complaints.
 - Customer perception survey feedback.
 - Establishment of sampling plans for inspection and testing.
 - Evaluation of non-conformance defect categories.
 - Evaluation of the measurement system.
 - Set up of process equipment.
 - Testing and validation of processes.
 - Testing and validation of produce / service designs.
 - Any other company wide situations that require statistical monitoring.
- 5.2 Statistical Sampling.
 - 5.2.1 When specified, statistical sampling is used for new product or service design, verification of those designs, incoming inspection, in-process inspection, and final inspection.
 - 5.2.2 The sampling plan to be used for an inspection is documented in the inspection instruction. Where a sampling plan has not been defined, the sampling defaults to C = 0 Sampling Plans.
 - 5.2.3 For attribute data sampling, the acceptable level is zero defects.
- 5.3 Review of Sampling Methods.
 - 5.3.1 The Management Representative regularly evaluates the suitability and effectiveness of the sampling methods that have been utilized. The evaluation is performed by analyzing trends in product nonconformances, audit findings, customer survey perception feedback, customer complaints and other various feedback information.
 - 5.3.2 If the sampling plans are not effective, they are modified to improve their effectiveness. Regular evaluations may also determine that the statistical techniques in use are no longer of any value and the recommendation to discontinue or modify, would be made.
- 5.4 Analysis and use of data.
 - 5.4.1 Quality and operational performance trends are compared with progress toward objectives and results in actions to support:
 - Development of priorities for prompt resolution of customer-related problems.
 - Determination of key customer-related trends and correlation to aid in status review, decision making and longer term planning.
 - An information system for timely reporting of product information resulting from actual use.
 - 5.4.2 A method of analysis is provided with procedure P-913 for root cause analysis.

P-911-A

Statistical Techniques

6.0 Forms and Documented Information

- 6.1 F-911-001 Frequency Distribution Report
- 6.2 P-720 Competence and awareness
- 6.3 P-910 Monitoring, measuring, analysis, and evaluation
- 6.4 P-913 Root cause analysis
- 6.5 List the forms that you have referred to above. These forms, charts and summaries may be system generated and are typically standard and are controlled.
 - Assign form control numbers such as F-911-001 for the Frequency Distribution Report.
 - List records that must be maintained and add them to the Quality Records
 Table
 - Reference input and output requirements for management review meetings.

7.0 Opportunities and Risks

- 7.1 The planning procedure P-600 for Planning for the Quality management system addresses opportunities and risks (risk-based thinking).
- 7.2 As applicable to your company, make use of your organizational knowledge, lessons learned and experience with the activities associated with **Statistical techniques** to determine the opportunities and risk that need to be addressed and that can:
 - Give assurance that the procedure can achieve its intended result(s).
 - Enhance desirable effects, and prevent or reduce undesired effects.
 - Achieve improvement.

8.0 Revision History

Revision	Date	Section	Paragraph	Summary of change	Authorized by
Α				Initial issue	

F-740-001 Comment and Suggestion Report

<u>Instructions</u>

- You are encouraged to make comments and/or suggestions for the improvement to the QMS known to your supervisor.
- Use the form below to communicate your suggestions and/or comments to ensure are noticed so that prompt reporting and subsequent timely improvement actions can be initiated.
- Your inputs can be reported by filling out this simple form available at the ISO bulletin boards.
- Your inputs can be reported verbally, in which case, your supervisor fills out the form below.
- Thank you; we appreciated your help and efforts in improving our quality performance.

QMS Comment and Suggesti	on Form
Name:	Date:
Location:	
Equipment:	
Description of your observation / comment:	
Suggested improvement action:	
Supervisor remarks:	
Action taken:	
Action taken.	

F-750-006 Document Revision Checklist

Document Na	ame: Document Number:					
Changes	Revision approved by supervisor and plant quality control					
	Accept previous changes					
	Update header to current date					
	Date all attachments (new or changes only)					
	Update page numbering					
	Make new changes using revision tool					
	Run spell check					
	Reprint original (white paper), including all attachments					
	Password protect document					
Master List	Master List Update document information in the master list including date, record attachments, related documents and references.					
	If form, attachment or reference changes, search master lists for other affected documents and issue a document change request form. New references require number identification.					
	If there are related documents, check to see if review or changes are indicated.					
Training	a) Determine level of training required with supervisor (NN, RQ, EM)					
	b) Update training summary date of revision and level of training required for the revision					
	c) Check training summary for list of individuals trained on the document					
	d) For required training send change memo to supervisor listing individuals to be trained					
	e) For employee training send memo to manager or supervisor in charge of employee training					
Approval	Give new original and attachments to supervisor and quality control to sign					
Distribution	a) Check distribution summary for listing of controlled copies					
	b) Copy onto controlled paper.					
	c) Remove obsolete master copy and stamp it "Obsolete". Attach change request and file in the "Obsolete" binders.					
	d) File new original in master binder					
	e) Distribute controlled copies as indicated by controlled copy list.					
	f) Remove & discard obsolete controlled copies.					

NN=None Needed RQ=Required EM=Employee Meeting O=Original, no revision yet

F-710-001 Equipment Problem Report

EQUIPMENT PROBLEM REPORT		
EQUIPMENT DESCRIPTION:		
LAST TASK PERFORMED:		
JOB NUMBER:	_	
DATE:	_ TIME:	
OPERATOR:		
REPORTED BY:		
DESCRIPTION OF PROBLEM:		
ACTION TAKEN		
PROBLEM INVESTIGATED BY:		
PROBLEM RESOLUTION DATE:		

 $\begin{array}{l} \textbf{INSERT COMPANY NAME/LOGO HERE} \\ \textbf{Easily Customizable using} \\ \textbf{your company name and logo.} \end{array}$

IATF 16949:2016 Automotive Quality Management Systems - The Basic Gap Analysis Checklist

This gap analysis checklist is prepared for use in evaluating a Quality Management System (QMS) against the requirements of the new Automotive standard. The IATF 16949:2016 standard includes the requirements of ISO 9001:2015 and specifies additional automotive industry requirements.

In the checklist, each requirement is expressed as a question that the user (auditor / assessor) can use to evaluate your QMS capabilities. Because the automotive standard refers to ISO 9001:2015 for many of the requirements, you will need to have copies of the IATF 16949:2016 and ISO 9001:2015 standards to use along with this checklist so that, if required, you can refer to the requirements.

The intent of the main clauses of the new standard is summarized in blue font, and additional information is provided for the IATF 16949:2016 to supplement the intent of ISO 9001:2015. Blue font summarizes the new standard

After you have prepared an audit schedule, and assigned responsibility to your auditors for different areas or processes to audit, copy each section of the checklist for the auditors working with that section. As you work through the checklist take notes on what is in place, and what needs to be developed.

In the space for 'currently in place', list or reference the procedures or other documents, or evidence that you have reviewed and that will provide information for the new QMS. Take notes on the status of the documents, that is, will they need to be revised for the new system, or can they be used as is? Also, note where processes are in place, but documentation is needed. Focus on what is in place, and what needs to be developed.

While you do want to know if documented information is in place and if procedures and processes are being complied with, compliance is not your focus for this audit. Remember that the outcome of this audit should be a list of things that your company needs to do to comply with the IATF 16949:2016 standard.

	QUALITY MANAGEMENT SYSTEM	Currently in Place	Compliant Yes / No	If No - % Completed	Items Needed
4	CONTEXT OF THE ORGANIZATION				

For ISO 9001:2015, this clause introduces two sub-clauses relating to the context of the organization, (1) understanding the organization and its context and (2) understanding the needs and expectations of interested parties. Together they require that you determine the issues and requirements that can impact on the planning of the QMS. In addition, the scope of the QMS and the QMS processes along with their applicability and interactions need to be determined.

For IATF 16949:2016, sections are introduced to supplement requirements for the scope of the QMS, customer specific requirements, conformance of products and processes, and product safety.

Audit conducted by:	Date:	_ to	Copyright © Standards-Stores.com	Page 1 of 99

IATF 16949:2016 Automotive Quality Management Systems - The Basic Gap Analysis Checklist

	them?		
	Methods for monitoring, measuring, and evaluation of processes and, if needed, the changes to processes to ensure that they achieve intended results?		
	Opportunities for improvement of the processes and the QMS?		
4.4.1.1	Conformance of products and processes		
	How does your company ensure conformance to all customer, statutory & regulatory requirements for all products and processes, including service parts and those that are outsourced?		
4.4.1.2	Product safety		
	What processes are documented for the management of product safety related products and manufacturing processes?		
	Do the processes include, as applicable:		
	Your identification of the statutory and regulatory product safety requirements?		
	Customer notification of above product safety requirements?		
	Special approvals, typically by the customer, for design FMEA?		
	Identification of product safety related characteristics?		
	Identification and controls of safety related characteristics of product and at the point of		

IATF 16949:2016 Automotive Quality Management Systems - The Basic Gap Analysis Checklist

	Is the quality policy appropriate to the purpose and context of the organization and supports the strategic direction?			
	Does the quality policy provide for a framework for setting and reviewing quality objectives?			
	Does the policy include a commitment to satisfy applicable requirements?			
	Does it include a commitment to continual improvement of the QMS?			
5.2.2	Communicating the quality policy			
	How do you ensure that your quality policy is:			
	 Communicated, understood, and applied within your company? 			
	Available as documented information?			
	Available to relevant interested parties?			
5.3	Organizational roles, responsibilities, and authori	ties		
	Has top management ensured that the responsibilities and authorities for relevant roles are assigned, communicated, and understood within the company?			
	Has the top management assigned the responsibility and authority for:			
	 Ensuring that the QMS conforms to the requirements of ISO 9001:2015 standard? 			
	 Ensuring that the processes are delivering their intended outputs? 			



Requirements of IATF 16949:2016

Trainer's Guide





Overview

This course is designed to train employees on the requirements of IATF 16949:2016. The course covers the structure, emphasis and requirements of the standard.

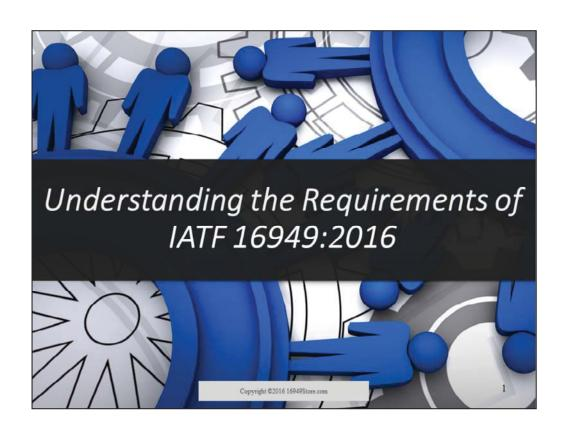
The course is approximately two hours long; the length may be changed by covering less detail, or by adding the suggested group exercises.

To begin preparing for the training session:

- Print the Notes pages of the PowerPoint presentation. (Open the PowerPoint presentation, select "Print", and select "Notes Pages").
- Print a copy of the Student Manual. You will then be able to prepare for the presentation using this guide and reviewing the speaker notes and student manual.

The content of the student manual matches the information in the PowerPoint slides. Let students know this at the beginning of the presentation to make it easier for them to take notes. The speaker notes provide additional detail.

You will need one copy of the standard for the trainer, and you may want copies for each student to refer to for details. Standards are available electronically from: http://16949store.com/buy-standards/



Introduction

IATF 16949:2016 is the latest standard for Quality

Management Systems Requirements for Automotive Production
and

Relevant Service Parts Organizations.

The previous version was the Technical Specification ISO/TS 16949:2009.

Both the 2016 and 2009 Standards include the requirements of ISO 9001:2015 and ISO 9001:2008 respectively.

In this presentation, the text of the Standard is paraphrased and expressed as directives for instructional purposes.

Refer to the standards for the actual text.

Copyright ©2016 16949Store.com


2

The IATF 16949:2016 standard has proven to be a most popular and effective way for companies to manage their Quality Management System (QMS)

The International Automotive Standard IATF 16949:2016 is restructured and contains 10 sections or clauses numbered 1 through 10.

It is important to note that the standard is revised to incorporate the new clause structure and content of ISO 9001:2015.

Also, new automotive industry requirements, definitions, and notes are included.



Today we will cover the following topics so that you will better understand your company's Quality Management System.

I will begin by providing some basic information regarding management systems and the IATF standard.

I will then explain:

What is a QMS and What is IATF 16949

Why is it important to your company to achieve IATF 16949 registration

What are the benefits of achieving registration

What are the elements necessary to establish and manage and IATF 16949 QMS, and How can you support your company's QMS.

For the rest of the training, we will use the term QMS which means the Quality Management System.

IATF 16949:2016 Automotive Quality Management Systems - The Internal Audit Checklist

This checklist is based on the information provided in the Oct 1, 2016 1st edition of the IATF 16949:2016 international automotive standard. The checklist is best used by trained and practicing auditors to evaluate or assess Quality Management Systems requirements based on the standard. You will see questions on the checklist that refer to the standard and for each clause provisions are made for additional questions.

The auditors are expected to keep in mind that the standard does not require mandatory procedures for the various QMS processes; however, the auditors will expect documented information to be available because in the clauses of the standard, the phrase such as 'documented procedures' is used to specify that a process, a method, a system, a work instruction, or an arrangement, be documented.

The auditors must use a great deal of discretion and therefore must be careful and thoughtful prior to establishing a deficiency against a requirement. Evidence for visible top management leadership, commitment and quality management action must be looked for.

The **bold** numbers and tittles used in the first two columns of the checklist indicate the "Requirements" and may be referred to on nonconformity reports prepared by the auditor.

During the assessment of each requirement, auditors record the status of the evaluation by indicating in the right-hand column a

Yes - for Acceptable Condition or No - for Deficient Condition

	QUALITY MANAGEMENT SYSTEM	OBSERVATIONS	STATUS
4	CONTEXT OF THE ORGANIZATION		
4.1	Understanding the organization and its context		
	Has your company determined the external and internal issues that are relevant to your purpose and strategic direction?		
	Have you considered the relevant issues that affect your ability to achieve the intended results of the Quality Management System (QMS)?		
	How do you monitor and review the information related to the external and internal issues?		

Audit conducted by:	Date: _	to	Copyright © Standards-Stores.com Page 1 of 114

IATF 16949:2016 Automotive Quality Management Systems - The Internal Audit Checklist

	Additional Questions		
4.2	Understanding the organization and its context		
	With consideration given to their impact or potential impact on your company's ability to consistently provide products and services that meet customer and applicable statutory and regulatory requirements, have you determined:		
	The interested parties relevant to the QMS?		
	The requirements of these interested parties that are relevant to the QMS?		
	How do you monitor and review the information about the interested parties and their relevant requirements?		
	Additional Questions		
4.3	Determining the scope of the quality managemen	t system	
	To establish the scope of the QMS, has your company determined the boundaries and applicability of the QMS?		
	When determining the scope of the QMS, have you considered the:		
	• External and internal issues (per 4.1)?		
	• Requirements of relevant interested parties (per 4.2)?		
	•		

Audit conducted by: _____ Date: _____ to _____ to ____ Copyright © Standards-Stores.com Page 2 of 114

IATF 16949:2016 Automotive Quality Management Systems - The Internal Audit Checklist

	Products and services covered by the QMS?			
	When a requirement of ISO 9001:2015 can be applied, has your company applied it (see also clause 4.3.1 below)?			
	When requirements cannot be applied, and to claim conformity to ISO 9001:2015, how do you determine if your ability or responsibility to ensure conformity of products and services are not affected?			
	Has your company provided justification for any instance where a requirement of the standard cannot be applied?			
	Is the scope of the QMS available and maintained as documented information?			
	Additional Questions			
4.3.1	3.1 Determining the scope of the quality management system - supplemental			
	When determining the scope of the QMS, are the supporting on-site or off-site functions, such as design centers, corporate headquarters, and distribution centers, included in the QMS scope?			
	 In determining the scope of the QMS, have you considered product design and development (per clause 8.3) as the only permitted exclusion? 			
	 If applicable, is this exclusion justified and maintained as documented information? 			
	 Do you recognize that permitted exclusions do not include manufacturing process design? 			

Audit conducted by: ______ Date: _____ to _____ to _____ Copyright © Standards-Stores.com Page 3 of 114

ISO/TS 16949:2009 into IATF 16949:2016 - QMS Transition Checklist

This instruction / checklist is intended for use in upgrading your Quality Management System for the transition from the ISO/TS 16949:2009 version to the IATF 16949:2016 revision for Quality management systems used in the automotive production and service parts industries.

The above Quality Management Systems are compatible with each other and have common requirements.

In the Automotive Standard IATF 16949:2016, the requirements are described in:

- Clause 4 Context of the organization
- Clause 5 Leadership
- Clause 6 Planning
- Clause 7 Support
- Clause 8 Operation
- Clause 9 Performance evaluation
- Clause 10 Improvement

Previously in ISO/TS 16949:2009, the requirements were described in:

- Clause 4 Quality management system
- Clause 5 Management responsibility
- Clause 6 Resource management
- Clause 7 Product realization
- Clause 8 Measurement, analysis, and improvement

You have the 2009 version in place and now have the objective of upgrading the system to the 2016 revision. The good news is that since you are familiar with formal management systems, this initiative will be relatively straightforward.

Essentially, the documentation package for the management system will contain:

- One condensed Manual to introduce the documented information required for IATF 16946:2016.
- A group of procedure/system documents in your QMS with updates to reflect a document numbering system related to the new clause numbers and to incorporate the upgrades for the IATF 16949:2016 requirements.
- A group of forms and attachments needed for the documented information and systems.

The documentation will need to be reviewed, upgraded, and implemented. The first step is to assign a person responsible for the QMS, such as with a Management Representative to become familiar with the changes for the 2016 version of the IATF standard. Visit the 16949store.com for training materials, resources, and information on quality management systems requirements.

The following table with detailed instructions focuses on the areas of the documentation required for the IATF 16946:2016 quality management system. As you undertake the task of upgrading your quality management system from the 2009 version to the 2016 version, note that the intent of the main clauses is shown in blue font, and in the 2nd left hand column of the instructions, the text in *italics* indicates where requirements were included in previous ISO/TS 16949:2009.

The new IATF standard incorporates the requirements of ISO 9001:2015, and in the first left hand column of the instructions, the clause numbers highlighted in green indicates where specific IATF 16949 additions are made to ISO 9001:2015.

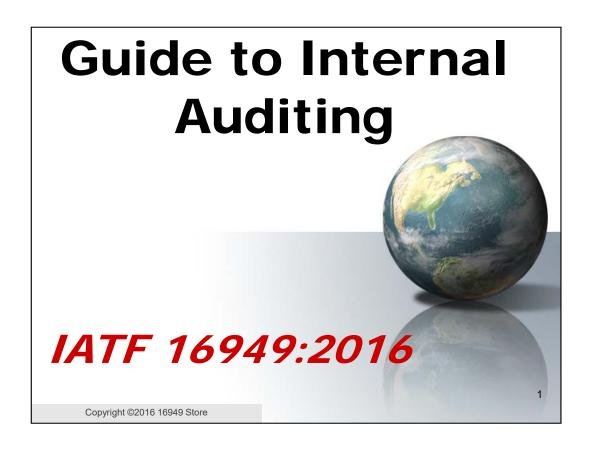
You will need copies of the IATF, the ISO and ISO/TS standards along with this instruction to pinpoint for your organization the areas that need attention. You may want to make notes and add comments in the space available to the right and the left of the column for reference documentation. Use the upgrade checklist section on the right side of the table to assign the responsibility for the upgrade and to follow up on its completion.

ISO/TS 16949:2009 into IATF 16949:2016 - QMS Transition Checklist

IATF 16949:2016 Clause	Changes to the existing ISO/TS 16949:2009 Quality System	Reference document	Changes in existing documentation	Upgrade Checklist	
				Assigned to:	Date Completed
All	The International Automotive Standard IATF 16949:2016 is restructured and contains 10 sections or clauses numbered 1 through 10. It is important to note that the standard is revised to incorporate the new clause structure and content of ISO 9001:2015. Also, new automotive industry requirements, definitions, and notes are included.	IATF 16949:2016	The requirement clauses of the new standard are the Clause 4 through Clause 10. Your company needs to become familiar with the new structure and the changes and subsequently upgrade the Quality Management System (QMS).		
All	While the specific requirement for a quality manual is not in ISO 9001:2015, the new standard requires a Quality Manual as part of the Documented Information be maintained for the QMS.	Manual	Replace / rework your existing Quality Manual with a condensed version that will introduce the quality system. The format and structure of the quality manual is at your discretion and will depend on the size, culture, and complexity of your company, see also clause 7.5.1.1.		
	In ISO/TS 16949, the requirement for a Quality Manual was in clause 4.2.2.	Manual	In the condensed manual include sections for:		
	The specific requirement for documented procedures is not in IATF 16949; however documented information is required to plan, establish, implement, and maintain the QMS processes. In ISO/TS 16949, the requirement for control of documents was included in 4.2.3, and the requirement for control of records was in 4.2.4.	Documented information	The QMS documented information may be presented in any suitable format such as in a method, an instruction, a system, a process, a procedure, etc. You will need to add / replace / rework your QMS procedures to incorporate the IATF 16949:2016 requirements. An early consideration is the development of a process for the control of documented information. Replace / rework the documented procedures for Control of Documents and Control of Records with a		

ISO/TS 16949:2009 into IATF 16949:2016 - QMS Transition Checklist

			procedure, (such as P-750) for Documented Information and include it in section 7.5.				
4	For ISO 9001:2015, this clause introduces two sub-clauses relating to the context of the organization, (1) understanding the organization and its context and (2) understanding the needs and expectations of interested parties. Together they require that you determine the issues and requirements that can impact on the planning of the QMS. In addition, the scope of the QMS and the QMS processes along with their applicability and interactions need to be determined.						
	For IATF 16949:2016 , sections are introduced to supplement requirements for the scope of the QMS, customer specific requirements of products and processes, and product safety.						
4	Clause 4, Context of the Organization is a new requirement in IATF 16949:2016.	Documented information	Your company must determine the issues and requirements that can impact on the planning of the QMS and that can affect the ability to achieve the intended results of the QMS. For typical guidance, see procedure P-400 for Organizational context and worksheet, F-440-002 to identify issues and requirements.				
4.1	Documented information for the QMS sets the stage for an understanding of the requirements and of the international standard.	Procedure	Document the information (in a document P-400, Organizational Context) to outline the process to understand and determine the internal and external issues that are relevant to the QMS.				
4.2	A stakeholder approach provides for an understanding of the requirements of interested parties.		Include (in a document P-400) the process to understand and determine the needs and expectations of interested parties.				
4.3	Clause 4.3 covers the requirement for the scope of the QMS. In ISO/TS 16949, the scope of the QMS was required to be included in a quality manual per par 4.2.2 a.		Include P-400, the process to determine the scope of the QMS. Refer to 4.3 a) thru c) and consider the internal and external issues, the requirements of interested parties, and your products and services.				
4.3.1	For IATF 16949, the requirements for determining the scope of the QMS are supplemented.		Include in the scope of the QMS, the supporting on- site or off-site functions, such as design centers, corporate headquarters, and distribution centers.				
4.3.1	For IATF 16949, an exclusion is only permitted for clause 8.3, design and development of products. In ISO/TS 16949, the application and exclusion of requirements were included in par 1.2 and the only exclusion permitted is clause 7.3, design and development of products and services.		If your company does not design and develop products or services, include justification for the exclusion of clause 8.3. Note that conformity to IATF 16949 can only be claimed if the exclusion does not affect your ability or responsibility to meet product and service requirements and enhance customer satisfaction.				



Clause 9.2 of the automotive requirements requires that organizations conduct internal audits.

Internal audits are required for:

- QMS audits
- Process audits
- Product audits

Introduction: Why are you here?



- To learn more about IATF 16949.
- To be able to evaluate your own area and make improvements.
- To understand the audit process.
- To be able to participate in the audit process.

2

Copyright ©2016 16949 Store

If you have been involved with internal auditing of other management systems such as ISO 9001, you will find this guide to be familiar.

However, you will find that IATF 16949 has requirements above ISO 9001 and the internal audit needs to follow the "Process-Based" approach.

Why participate in internal audits?

- The internal audit program is the most powerful tool available for building, maintaining and improving your quality system.
- You can be a part of it.

Copyright ©2016 16949 Store

Internal Audits are the "Key to Improvement".

3

Reactions of auditors after their first audit



- "Its great to see other parts of the system, I had no idea there was so much to it."
- "I thought I would hate this but I really liked getting to see what other people are doing. I learned a lot about the rest of the company."
- "I have to go change a few things in my area now."

Copyright ©2016 16949 Store

-

The skills acquired via the internal auditor training will make you a more informed and a more effective member of your organization.